Cardiopulmonary resuscitation knowledge among nursing students: a questionnaire study

Mutlu Vural, Mustafa Feridun Koşar, Orhan Kerimoğlu, Fatih Kızkapan, Serdar Kahyaoğlu, Sevil Tuğrul, Hasan Burak İşleyen

Department of Cardiology, Bağcılar Teaching and Research Hospital; İstanbul-*Turkey*

ABSTRACT

Objective: Nurses are usually first witnesses to in-hospital sudden cardiac arrests. Training of nurses has an impact on the efficiency and outcome of cardiopulmonary resuscitation (CPR), and thus, assessment of CPR knowledge among undergraduate nurses is very important to improve training program.

Methods: The questionnaire comprised of three parts about CPR knowledge: the first dealing with general questions to understand the importance of CPR in clinical practice; the second comprising the main goal and accuracy of CPR intervention; and the last consisting of questions targeting the indications, methods, and effectiveness of CPR. Descriptive statistics and multiple response analyses were done by IBM SPSS version 20.

Results: The students had good knowledge about the importance of CPR in clinical practice and stood average in knowing its indications and effectiveness. The mean score was 64.62±17.84 out of 100 points. While only 11% of them were completely aware about the universal compression ventilation ratio, 16.2% were aware of the current compression depth. In addition, 21.8% of participants have only indicated the order of CPR being compression, airway, and breathing.

Conclusion: Knowledge of CPR is good among the nursing students. However, skills of CPR have to be improved by current training programs at regular intervals. Their knowledge and practical approach have to be updated with the current guidelines in CPR. (Anatol J Cardiol 2017; 17: 140-5)

Keywords: sudden cardiac arrest, cardiopulmonary resuscitation, future nurses, training programs

Introduction

Sudden cardiac arrest (SCA) is a medical emergency. If not treated immediately, it causes sudden cardiac death. With fast and appropriate medical care, survival is possible. SCA is classified as in-hospital and out-of-hospital. Cardiopulmonary resuscitation (CPR) is an evolving lifesaving technique of modern medicine that comprises a series of lifesaving actions that improve the survival rates following SCAs (1).

In earlier days, CPR training was meant only for health care professionals. Later, it was noticed that many of these events occurred outside the hospital setting and that early CPR need to be performed by the bystanders who witnessed the event. Hence, CPR is said to be a skill for all people (2, 3). Quality of life is also found to be better for victims who immediately receive bystander CPR even in the absence of professional assistance. Studies have shown that immediate CPR after collapse due to ventricular fibrillation doubles or even triples the chances of survival. In

contrast, survival chances decrease by 7%–10% for every min CPR is delayed (4).

Because of the nature of their profession, nurses spend significant time alongside patients and are often the first to realize in-hospital SCAs. Thus, they are the ones who respond by providing CPR (5). Although their contribution to effective CPR is crucial, either individually or as a member of a rapid response team, studies have often detected that they have average knowledge and poor skills in light of international guidelines and recommendations (6, 7). Training programs in CPR would make a significant contribution to the elimination of nurses' anxiety and an increase in their self-confidence. As a result, effectiveness in dealing with a SCA individually or as members of a team could also be improved.

At present, our questionnaire study, which is compatible with the 2010 American Heart Association (AHA) Guidelines and its 2015 update for CPR and Emergency Cardiovascular, is first to highlight awareness among nursing students in Turkey (8).



Methods

The questionnaire was first conducted among medical students in the Kasturba Medical College (KMC), Manipal, Karnataka, India (9), It had been designed according to 2010 AHA guidelines (8, 10). Although there is a minor 2015 update (11) after the institutional ethical approval, we did not change the questionnaire (Questionnaire 1) because its statements are current according to the new guidelines. In our study, randomly selected 401 probationer nursing students from other colleges (98.5%) or faculties (1.5%) had completed the Turkish version of questionnaire from October 2015 to January 2016. The questionnaire comprised of three parts, first one dealing with general questions in regard to the importance of CPR in clinical practice, second one consisted of the main goal and accuracy of CPR intervention, and the last segment comprised of questions targeting the indications, methods, and effectiveness of CPR. To understand the knowledge in depth and avoid bias, certain statements were deliberately reframed as negative questions. The answered questions were rewarded as follows: correct scores received positive points whether the questions were written in a negative manner or not, and the incorrect questions received no points.

Data entry, scores, descriptive statistics were done using IBM SPSS version 20. Mean and standard deviations were used to present raw scores and other quantitative variables. Percentages were calculated and presented as either intervals of the scores or common categorical variables. Spearman correlations coefficient was evaluated to see relationship between scores. P values less than 0.05 were accepted as significant.

Results

Total number of questions answered correctly in each category was counted and scored. In all categories, there was a highly significantly associated, and moderate and highly significantly correlated to each other in the same direction (p<0.001).

The mean score was 25.2 ± 6.96 for 39 questions. It was estimated as 64.62 ± 17.84 out of 100 points. Total scores are converted into percentages and divided into pre-fixed grades as follows: >80 as excellent (18.3%), 60–80 good (47.5%), and <60 poor (34.2%).

In the first section of the questionnaire, percentage of responders to the general statements regarding the importance of CPR in clinical practice was described in Table 1. Mean score was 84±24.05; 71.8% was excellent (>80) although 17% (60–80) and 11.3% (<60) was moderate and poor, respectively. The scores in 12th class were significantly better than those in 11th class (5.1% vs. 13.3% for <60 points; 7.7% vs. 19.4% for 60–80 points; 87.2% vs. 67.3% for >80 points, respectively; p=0.002). Negatively framed question A6 "CPR was harmful" was intelligently understated by 80.3% of students. However, 9.0% of them differed by saying "did not know," and 10.7% was unfortunately accepted the statement (Table 1).

In the second section of the questionnaire, only 59.4% students rightly answered 5 to all options under "purpose of CPR" question as correct (Fig. 1). Although 5 years has elapsed after 2010 AHA guidelines in which ABC was converted in to CAB for all age groups except newborns, 78.3% of nursing students indicated mainly ABC for the current order of CPR (versus% 21.8 of those indicated CAB). Unfortunately, only 21.8% were aware of the current upgraded order of CPR intervention, being C-A-B from previous A-B-C. When we asked about the "universal compression-to-ventilation ratio" in different age groups, only 69.6% of students partially answered in a correct manner (Fig. 2). Regarding the depth of chest compression only 33.2% of them answered all the options as correct (Fig. 3).

In the third section of the questionnaire, percentage of responders to the statements regarding the indications, methods, and effectiveness of (CPR) was stated in Table 2. Mean score was 65.01±18.81; 28.5% was excellent, 36% and 35.5% was moderate and poor, respectively. These scores in 12th class were significantly better than those in 11th class (17.9% vs. 40.5% for <60 points; 42.3% vs. 34.6% for 60–80 points; 39.7% vs. 24.9% for >80 points, respectively; p=0.001).

Discussion

The estimated total score of CPR knowledge among nursing students was very good in our study. However, the score of awareness of CPR was better than the score of skills of CPR. In a specific analysis, it was found that both their knowledge and practical approach were not up to date with the current guidelines of CPR.

Return to a prior quality of life and functional state of health is the ultimate aim of CPR and post-CPR care. High-quality CPR is the cornerstone of first aid and emergency medical care that can optimize outcomes beyond return of spontaneous circulation. It is very important that all adults in a community know CPR to save lives in out-of-hospital SCAs. At least the doctors, nurses and paramedical staff should be instructed to complete CPR courses, as they are routinely facing life-threatening situations, and the knowledge of CPR will be definitely useful especially inhospital SCAs (7). Our findings of CPR knowledge among nursing students are very important to plan new CPR courses for these health care professionals to improve the outcome of SCAs in which an effective CPR must be performed immediately to save many lives.

We believe that victims of SCAs could have been saved to some extent with an increase in CPR knowledge of health care professionals. The World Health Organization (WHO) estimates that 17 million people died in 2008 from cardiopulmonary diseases. It is believed that more than 100.000 people have out-of-hospital SCAs annually, and only less than 1% could survive in Turkey. The survival rate of out-of-hospital SCAs differs among systems of emergency care in various countries, with some systems reporting more than fivefold higher survival rates than others. Ad-

The questionnaire 1

1	neral questions to know the importance of cardiopulmonary resuscitation ple correct answers)			T			
1	I am aware about importance of CPR in clinical practice			Υ	N	DK	
<u> </u>	According to me, knowledge about correct CPR procedure is mandatory to all health care professionals and it should be made compulsory		Υ	N	DK		
}	I believe CPR is a basic emergency need for the betterment of mank	ind ar	nd	health status	Υ	N	DK
	I would like to participate in CPR awareness programs and have life	saving	g e	experience	Υ	N	DK
	I believe CPR procedures are arduous, unethical, incorrect and pure	ely inh	hu	man	Υ	N	Dk
	Rather than being beneficial, it is more harmful to the patients				Υ	N	Dk
	Conducting CPR is simply a waste of man power and time		Υ	N	Dŀ		
8 Teaching and mastering CPR intervention should be made mandatory to all medical undergraduates Y			Υ	N	Dŀ		
3. The	e main goal and accuracy of cardiopulmonary resuscitation (CPR) interve on contains questions that have multiple correct answers. Kindly note √	ntion.	. Т	his study includes both correct a	nd incorrec	t statemen	ts. Th
) The	purpose of cardiopulmonary resuscitation (CPR):						
1.	Restart the heart []	2.		Restore oxygenated blood to the	brain []		
3.	Prevent permanent brain damage []	4.		Delay tissue death []			
5.	Maintain cardiac output to keep vital organs alive []	6.	l	Allow the heart to remain respor	sive to defil	orillation at	tempt
7.	Circulate oxygenated blood []						
The	current order of updated cardiopulmonary resuscitation (CPR) intervention	n for	al	l age groups except newborns is			
1.	Airway, Breathing, Chest compressions (ABC)	2.		Chest compressions, Airway, Bre	eathing (CAE	3)	
3.	Airway, Chest compressions, Breathing (ACB)	4.	+	Breathing, Chest compressions,			
The	recommended universal compression to ventilation ratio with a compress	sion ra					
1.	30:2 for adults, children and infant if only a single rescuer is present []			'	, ,		
2.	15:2 in children and infants if at least 2 rescuers are present []						
3.	3:1 in newborns unless a cardiac cause is known []						
	arding the chest compression the following procedures are recommende	1					
1.	Depth in adults and children is about 5 cm (2 inches) []	2.	Τ	In infants it is 4 cm (1.5 inches) [1		
١.	Deput in addits and children is about 5 cm (2 menes) []						
3		1	+	· · · · · · · · · · · · · · · · · · ·	•		
3.	In adults rescuers should use two hands for the chest compressions []	4.	+	In children they should use one h	•		
5.	In adults rescuers should use two hands for the chest compressions [] With infants two fingers (index and middle fingers) []			In children they should use one h	nand []		
5.	In adults rescuers should use two hands for the chest compressions [] With infants two fingers (index and middle fingers) [] ications, Methods and Effectiveness of Cardiopulmonary Resuscitation (his s	ec	In children they should use one h	nand []		wers)
5.	In adults rescuers should use two hands for the chest compressions [] With infants two fingers (index and middle fingers) [] ications, Methods and Effectiveness of Cardiopulmonary Resuscitation (TOPR is an emergency procedure which is attempted in an effort to ref	his s	ec	In children they should use one h	e multiple c	F	
5. . Ind	In adults rescuers should use two hands for the chest compressions [] With infants two fingers (index and middle fingers) [] ications, Methods and Effectiveness of Cardiopulmonary Resuscitation (TOPR is an emergency procedure which is attempted in an effort to refer that to be attempted always inside of a hospital not outside	his so	ec fe	In children they should use one hetion contains questions that havin cardiac arrest	nand []		D
5. . Ind	In adults rescuers should use two hands for the chest compressions [] With infants two fingers (index and middle fingers) [] ications, Methods and Effectiveness of Cardiopulmonary Resuscitation (To CPR is an emergency procedure which is attempted in an effort to reful that to be attempted always inside of a hospital not outside CPR is generally only effective if performed within 6–7 minutes of the	his so urn lif stopp	ec fe	In children they should use one hetion contains questions that have in cardiac arrest	e multiple c	F	D D
5. . Ind	In adults rescuers should use two hands for the chest compressions [] With infants two fingers (index and middle fingers) [] ications, Methods and Effectiveness of Cardiopulmonary Resuscitation (1) CPR is an emergency procedure which is attempted in an effort to reful that to be attempted always inside of a hospital not outside CPR is generally only effective if performed within 6–7 minutes of the Artificial respirations are more appropriate than CPR, if a person is no (i.e., respiratory arrest)	This so urn lif stopp ot brea	ec fe at	In children they should use one have tion contains questions that have in cardiac arrest ge of blood flow to vital organs thing but has palpable pulse	e multiple c	F F	D D
5. . Ind	In adults rescuers should use two hands for the chest compressions [] With infants two fingers (index and middle fingers) [] ications, Methods and Effectiveness of Cardiopulmonary Resuscitation (To CPR is an emergency procedure which is attempted in an effort to reful to the latest of the attempted always inside of a hospital not outside CPR is generally only effective if performed within 6–7 minutes of the Artificial respirations are more appropriate than CPR, if a person is not seen to the chest compressions []	This so urn lif stopp ot brea	ec fe at	In children they should use one have tion contains questions that have in cardiac arrest ge of blood flow to vital organs thing but has palpable pulse	e multiple c	F F	D D D
5. . Ind	In adults rescuers should use two hands for the chest compressions [] With infants two fingers (index and middle fingers) [] ications, Methods and Effectiveness of Cardiopulmonary Resuscitation (1) CPR is an emergency procedure which is attempted in an effort to reful thas to be attempted always inside of a hospital not outside CPR is generally only effective if performed within 6–7 minutes of the Artificial respirations are more appropriate than CPR, if a person is not (i.e., respiratory arrest) On average, 85–90% of people who receive CPR survive if conducted The brain may sustain damage after blood flow has been stopped for after about 7 mins	This so urn lif stopp of brea by exp about	fe pag	In children they should use one had been contains questions that have in cardiac arrest ge of blood flow to vital organs thing but has palpable pulse be rienced personnel mins and irreversible damage	e multiple c	F F F	D D D D
5. . Ind	In adults rescuers should use two hands for the chest compressions [] With infants two fingers (index and middle fingers) [] ications, Methods and Effectiveness of Cardiopulmonary Resuscitation (7) CPR is an emergency procedure which is attempted in an effort to refer to be attempted always inside of a hospital not outside CPR is generally only effective if performed within 6–7 minutes of the Artificial respirations are more appropriate than CPR, if a person is not (i.e., respiratory arrest) On average, 85–90% of people who receive CPR survive if conducted The brain may sustain damage after blood flow has been stopped for after about 7 mins According to the recent survey people with no connection to the vict a member of their family	This so urn lif stopp of brea by exp about	fe pag	In children they should use one had been contains questions that have in cardiac arrest ge of blood flow to vital organs thing but has palpable pulse be rienced personnel mins and irreversible damage	e multiple c T T T T T T T	F F F F	D D D D D D
5. Ind	In adults rescuers should use two hands for the chest compressions [] With infants two fingers (index and middle fingers) [] ications, Methods and Effectiveness of Cardiopulmonary Resuscitation (1) CPR is an emergency procedure which is attempted in an effort to reful thas to be attempted always inside of a hospital not outside CPR is generally only effective if performed within 6–7 minutes of the Artificial respirations are more appropriate than CPR, if a person is notice, respiratory arrest) On average, 85–90% of people who receive CPR survive if conducted The brain may sustain damage after blood flow has been stopped for after about 7 mins According to the recent survey people with no connection to the vict	This so urn lif stopp of brea by exp about	fe pag	In children they should use one had been contains questions that have in cardiac arrest ge of blood flow to vital organs thing but has palpable pulse be rienced personnel mins and irreversible damage	e multiple c T T T T T T T T	F F F F	D D D D D D
5. Ind	In adults rescuers should use two hands for the chest compressions [] With infants two fingers (index and middle fingers) [] ications, Methods and Effectiveness of Cardiopulmonary Resuscitation (7) CPR is an emergency procedure which is attempted in an effort to refer to be attempted always inside of a hospital not outside CPR is generally only effective if performed within 6–7 minutes of the Artificial respirations are more appropriate than CPR, if a person is not (i.e., respiratory arrest) On average, 85–90% of people who receive CPR survive if conducted The brain may sustain damage after blood flow has been stopped for after about 7 mins According to the recent survey people with no connection to the vict a member of their family	stopp ot brea by exp about m are	ec fe at at	In children they should use one had been contains questions that have in cardiac arrest the of blood flow to vital organs thing but has palpable pulse trienced personnel mins and irreversible damage thore likely to perform CPR than	e multiple c T T T T T T T	F F F F	D D D D D D D D
5. Ind	In adults rescuers should use two hands for the chest compressions [] With infants two fingers (index and middle fingers) [] ications, Methods and Effectiveness of Cardiopulmonary Resuscitation (Text in a memory procedure which is attempted in an effort to refer to be attempted always inside of a hospital not outside CPR is generally only effective if performed within 6–7 minutes of the Artificial respirations are more appropriate than CPR, if a person is not (i.e., respiratory arrest) On average, 85–90% of people who receive CPR survive if conducted The brain may sustain damage after blood flow has been stopped for after about 7 mins According to the recent survey people with no connection to the vict a member of their family If blood flow ceases for>10 hrs, virtually all cells of the body die	stopp of bread by explanation are	ec fe at at t 4	In children they should use one has too contains questions that have in cardiac arrest the of blood flow to vital organs thing but has palpable pulse trienced personnel mins and irreversible damage thore likely to perform CPR than to coulation or is declared dead	e multiple c T T T T T T T T	F F F F	D D D D D D D D D D D
5. Ind	In adults rescuers should use two hands for the chest compressions [] With infants two fingers (index and middle fingers) [] ications, Methods and Effectiveness of Cardiopulmonary Resuscitation (1) CPR is an emergency procedure which is attempted in an effort to refer to be attempted always inside of a hospital not outside CPR is generally only effective if performed within 6–7 minutes of the Artificial respirations are more appropriate than CPR, if a person is not (i.e., respiratory arrest) On average, 85–90% of people who receive CPR survive if conducted The brain may sustain damage after blood flow has been stopped for after about 7 mins According to the recent survey people with no connection to the vict a member of their family If blood flow ceases for>10 hrs, virtually all cells of the body die CPR is generally continued until the person regains return of spontan Defibrillator is an electrical device used as shock to the heart and ne	stopp explanation of the stopp explanation of	fe at at a to	In children they should use one has too contains questions that have in cardiac arrest the of blood flow to vital organs thing but has palpable pulse trienced personnel mins and irreversible damage thore likely to perform CPR than the coulation or is declared dead restore a viable or "perfusing"	e multiple c T T T T T T T T T	F F F F	Di Di Di Di Di Di Di Di Di Di Di Di Di D
5. Ind	In adults rescuers should use two hands for the chest compressions [] With infants two fingers (index and middle fingers) [] ications, Methods and Effectiveness of Cardiopulmonary Resuscitation (TOPR is an emergency procedure which is attempted in an effort to reful that to be attempted always inside of a hospital not outside CPR is generally only effective if performed within 6–7 minutes of the Artificial respirations are more appropriate than CPR, if a person is not (i.e., respiratory arrest) On average, 85–90% of people who receive CPR survive if conducted The brain may sustain damage after blood flow has been stopped for after about 7 mins According to the recent survey people with no connection to the vict a member of their family If blood flow ceases for>10 hrs, virtually all cells of the body die CPR is generally continued until the person regains return of spontan Defibrillator is an electrical device used as shock to the heart and ne heart rhythm	stopp explanation and the stopp explanation are	fe pagati to g of	In children they should use one in the contains questions that have in cardiac arrest the of blood flow to vital organs thing but has palpable pulse trienced personnel mins and irreversible damage the more likely to perform CPR than the culation or is declared dead restore a viable or "perfusing" cardiac arrest out of hospital	e multiple c T T T T T T T T T T T T T T T T T T T	F F F F F	D D D D D D D D D D D
5. Ind 0 1 2	In adults rescuers should use two hands for the chest compressions [] With infants two fingers (index and middle fingers) [] ications, Methods and Effectiveness of Cardiopulmonary Resuscitation (I CPR is an emergency procedure which is attempted in an effort to refer to be attempted always inside of a hospital not outside CPR is generally only effective if performed within 6–7 minutes of the Artificial respirations are more appropriate than CPR, if a person is not (i.e., respiratory arrest) On average, 85–90% of people who receive CPR survive if conducted The brain may sustain damage after blood flow has been stopped for after about 7 mins According to the recent survey people with no connection to the vict a member of their family If blood flow ceases for>10 hrs, virtually all cells of the body die CPR is generally continued until the person regains return of spontan Defibrillator is an electrical device used as shock to the heart and ne heart rhythm Compression-only CPR by the lay public is recommended to an adult The survival rate is very high if immediate CPR is done followed by defining the survival rate is very high if immediate CPR is done followed by defining the survival rate is very high if immediate CPR is done followed by defining the survival rate is very high if immediate CPR is done followed.	This sourn life stopp of bread by explanation are eous of the source of	eccent to	In children they should use one Inchildren they should use one Inchildren they should use one Inchildren that have in cardiac arrest ge of blood flow to vital organs thing but has palpable pulse pulse where the personnel inchildren the personnel	e multiple c T T T T T T T T T T T T T T T T T T T	F F F F F	D D D D D D D
5.	In adults rescuers should use two hands for the chest compressions [] With infants two fingers (index and middle fingers) [] ications, Methods and Effectiveness of Cardiopulmonary Resuscitation (I CPR is an emergency procedure which is attempted in an effort to refer to be attempted always inside of a hospital not outside CPR is generally only effective if performed within 6–7 minutes of the Artificial respirations are more appropriate than CPR, if a person is not (i.e., respiratory arrest) On average, 85–90% of people who receive CPR survive if conducted The brain may sustain damage after blood flow has been stopped for after about 7 mins According to the recent survey people with no connection to the vict a member of their family If blood flow ceases for>10 hrs, virtually all cells of the body die CPR is generally continued until the person regains return of spontan Defibrillator is an electrical device used as shock to the heart and ne heart rhythm Compression-only CPR by the lay public is recommended to an adult The survival rate is very high if immediate CPR is done followed by decardiac arrest Compression-only CPR is less effective in children than in adults, as of	This sourn life stopp of bread by explanation are eous of the eous	fe at to g circ	In children they should use one in children they should use one in cardiac arrest ge of blood flow to vital organs thing but has palpable pulse the pulse of shing but has palpable pulse or shing and irreversible damage one likely to perform CPR than the culation or is declared dead restore a viable or "perfusing" cardiac arrest out of hospital on within 3–5 minutes of sudden arrest in children is more likely to	e multiple c T T T T T T T T T T T T T T T T T T T	F F F F F F	D D D D D D D D D D D D D D D D D D D

Table 1. Percentage of responders to the general statements regarding the importance of cardiopulmonary resuscitation in clinical practice

No.	Statement		No (%)	Don't know (%)		
1	I am aware about importance of CPR in clinical practice	88.50	3.00	8.50		
2	According to me, knowledge about correct CPR procedure is mandatory to all health care professionals, and it should be made compulsory		2.80	4.70		
3	I believe CPR is a basic emergency need for the betterment of mankind and health status	85.80	6.50	7.70		
4	I would like to participate in CPR awareness programs and have lifesaving experience		5.80	9.40		
5	I believe CPR procedures are arduous, unethical, incorrect and purely inhuman	10.30	78.50	11.20		
6	Rather than being beneficial, it is more harmful to the patients	9.00	80.30	10.70		
7	Conducting CPR is simply a waste of man power and time	10.30	79.50	10.20		
8	Teaching and mastering CPR intervention should be made mandatory to all medical undergraduates	78.50	7.00	14.50		
CPR -	CPR - cardiopulmonary resuscitation					

Table 2. Percentage of responders to the statements regarding the indications, methods and effectiveness of cardiopulmonary resuscitation

No.	Statement		False (%)	Don't know (%)	
1	CPR is an emergency procedure which is attempted in an effort to return life in cardiac arrest	94.50	0.80	4.70	
2	It has to be attempted always inside of a hospital not outside	21.80	67.00	11.20	
3	CPR is generally only effective if performed within 6–7 minutes of the stoppage of blood flow to vital organs		15.80	23.00	
4	Artificial respirations are more appropriate than CPR, if a person is not breathing but has palpable pulse (i.e., respiratory arrest)	66.50	9.50	25.00	
5	On average, 85–90% of people who receive CPR survive if conducted by experienced personnel	64.80	7.50	27.70	
6	The brain may sustain damage after blood flow has been stopped for about 4 mins and irreversible damage after about 7 mins	68.50	7.80	23.70	
7	According to the recent survey people with no connection to the victim are more likely to perform CPR than a member of their family	37.30	22.50	40.20	
8	If blood flow ceases for>10 hrs, virtually all cells of the body die	65.3	12.5	22.2	
9	CPR is generally continued until the person regains return of spontaneous circulation or is declared dead	80.00	5.00	15.00	
10	Defibrillator is an electrical device used as shock to the heart and needed to restore a viable or "perfusing" heart rhythm	88.80	2.50	8.70	
11	Compression-only CPR by the lay public is recommended to an adult having cardiac arrest out of hospital	56.00	22.50	21.50	
12	The survival rate is very high if immediate CPR is done followed by defibrillation within 3–5 minutes of sudden cardiac arrest	74.20	10.50	15.30	
13	Compression-only CPR is less effective in children than in adults, as cardiac arrest in children is more likely to have a non-cardiac cause	45.50	13.30	41.20	
14	It is always better to be calm and contented while conducting CPR rather than look frightened	79.70	13.80	6.50	
15	CPR is often severely misrepresented in movies and television as being highly effective in resuscitating a person who is not breathing and has no circulation	55.50	13.80	30.70	

ministering a fast standard CPR or even just hands-only-CPR in victims older than 12 years of age before a medical team arrives can improve the chances of survival up to 10 percent. Automated external defibrillators (AEDs) contribute to standard CPR and also demonstrated a more excellent survival from out-of-hospital SCAs even with AED-only approach without performing CPR (12). Contribution of an AED to CPR procedure within 1–2 minutes increases survival rate up to 60% (13).

The knowledge of CPR plays a vital role in the final outcome of acute emergency situations. Therefore, many studies have also previously investigated awareness and experiences of CPR in health care professionals (14–20). Thus, the knowledge and experiences of CPR were examined in 61 medical students with whom 9 (14.7%) had taken CPR course, and 52 (85.3%) students had not attended any CPR course. Awareness of basic life support was present in 66.6% students, but skills

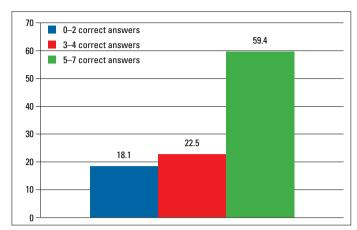


Figure 1. Percentage of correct answers to statements for purpose of cardiopulmonary resuscitation

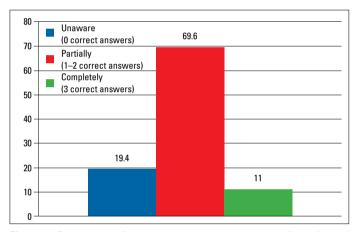


Figure 2. Percentage of correct answers to statements for universal compression-ventilation ration

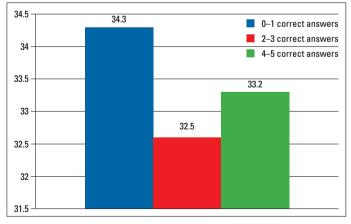


Figure 3. Percentage of correct answers to statements regarding chest compressions

were found in 18% only. In another study, the knowledge and experience about CPR was found generally poor in medical and dental students, despite that all of them were mostly aware of the importance of CPR. Out of all the students interviewed, 45% believe that CPR training should be a mandatory graduation requirement.

From the results obtained of this questionnaire study, we found that nursing students had excellent knowledge about the importance and purpose of CPR. However, majority of them had an average score regarding accuracy of CPR and effectiveness of CPR. We have suggested that students should be encouraged to learn and to practice CPR procedural techniques beyond theoretical CPR training alone. The permanent training program in basic life support and advanced life support resulted in important increments in the level of knowledge and skill of nursing professionals (20–24).

A new mobile phone application of nearby rescue (ayaklı cankurtaran), which could be downloaded from www.near-byrescue.com/org/net, will contribute to unskilled witnesses of SCAs. When the mobile application of nearby rescue is activated, first of all it calls 1-1-2 immediately in Turkey. At the same time, the application searches for nearest first aiders and an available AED. Then it sends a GPS (Global Positioning System) location of the victim to them within a few seconds for early CPR and defibrillation. Its contribution to the survival of out-of-hospital SCAs will be analyzed and declared in near future.

Study limitations

There are some limitations in our study. First, we have mostly regarded these empty statements under the estimation "do not know" when a statement is not indicated by participants. Second, we disregarded to analyze the score of these students with respect to scores of students attending nursing colleges because only six students declared that they are attending a nursing university. Finally, our conclusion might not represent nursing students from the whole city of Istanbul because our analysis was from a limited number of nursing colleges or university.

Conclusion

This questionnaire survey demonstrated that up-to-date CPR skills in nursing students were insufficient, which could be improved by well-designed certified training programs. At least, certified programs training basic skills of CPR should be a mandatory component in the all health-associated fields like medical, paramedical, and nursing colleges and faculties. From this study, we suggest that all members of our community and especially health care professionals should join CPR training programs.

Conflict of interest: None declared.

Peer-review: Externally peer-reviewed.

Authorship contributions: Concept - M.V.; Design - M.V., M.F.K.; Supervision - All authors; Fundings - M.V., M.F.K.; Data collection&/or processing - M.V., M.F.K., O.K., F.K., S.K., S.T.; Analysis and/or interpretation - M.V.; Literature search - M.V., M.F.K., H.B.İ.; Writing - M.V., H.B.İ.; Critical review - M.V., H.B.İ.; Other - M.V., M.F.K.

References

- Sasson C, Rogers MA, Dahl J, Kellermann AL. Predictors of survival from out-of hospital cardiac arrest: a systematic review and metaanalysis. Circ Cardiovasc Qual Outcomes 2010; 3: 63-81. Crossref
- Hatzakis KD, Kritsotakis EI, Karadimitri S, Sikioti T, Androulaki ZD. Community cardiopulmonary resuscitation training in Greece. Res Nurs Health 2008; 31: 165-71. Crossref
- Pearn J. Successful cardiopulmonary resuscitation outcome reviews. Resuscitation 2000; 47: 311-6. Crossref
- Miyadahira AM, Quilici AP, Martins Cda C, de Araújo GL, Pelliciotti Jda S. Cardiopulmonary resuscitation with semi-automated external defibrillator: assessment of the teaching-learning process. Rev Esc Enferm USP 2008; 42: 532-8. Crossref
- Gombotz H, Weh B, Mitterndorfer W, Rehak P. In-hospital cardiac resuscitation outside the ICU by nursing staff equipped with automated external defibrillators - the first 500 cases. Resuscitation 2006; 70: 416-22. Crossref
- Edomwonyi NP, Egbagbe EE. The level of awareness of cardio– pulmonary resuscitation (CPR) amongst radiographers in Nigeria. JMBR 2006; 5: 29-35.
- Chandrasekaran S, Kumar S, Bhat SA, Saravanakumar, Shabbir PM, Chandrasekaran V. Awareness of basic life support among medical, dental, nursing students and doctors. Indian J Anaesth 2010; 54: 121-6. Crossref
- Field JM, Hazinski MF, Sayre MR, Chameides L, Schexnayder SM, Hemphill R, et al. Part 1: Executive Summary: 2010 American Heart Association Guidelines for Cardiopulmonary Resuscitation and Emergency Cardiovascular Care. Circulation 2010; 122: S640-56.
- Kumari KM, Amberkar MB, Alur SS, Bhat PM, Bansal S. Clinical Awareness of Do's and Don'ts of Cardiopulmonary Resuscitation (CPR) Among University Medical Students-A Questionnaire Study. J Clin Diagn Res 2014; 8: 8-11.
- Travers AH, Rea TD, Bobrow BJ, Edelson DP, Berg RA, Sayre MR, et al. Part 4: CPR Overview: 2010 American Heart Association Guidelines for Cardiopulmonary Resuscitation and Emergency Cardiovascular Care. Circulation 2010; 122: 676-84. Crossref
- 11. Perkins GD, Jacobs IG, Nadkarni VM, Berg RA, Bhanji F, Biarent D, et al. Cardiac Arrest and Cardiopulmonary Resuscitation Outcome Reports: Update of the Utstein Resuscitation Registry Templates for Out-of-Hospital Cardiac Arrest: A Statement for Healthcare Professionals From a Task Force of the International Liaison Committee on Resuscitation (American Heart Association, European Resuscitation Council, Australian and New Zealand Council on Resuscitation, Heart and Stroke Foundation of Canada, Inter American Heart Foundation, Resuscitation Council of Southern Africa, Resuscitation Council of Asia); and the American Heart Associa-

- tion Emergency Cardiovascular Care Committee and the Council on Cardiopulmonary, Critical Care, Perioperative and Resuscitation. Resuscitation 2015; 96: 328-40. Crossref
- Capucci A, Aschieri D, Guerra F, Pelizzoni V, Nani S, Villani GQ, et al. Community-based automated external defibrillator only resuscitation for out-of-hospital cardiac arrest patients. Am Heart J 2016; 172: 192-200. Crossref
- Blom MT, Beesems SG, Homma PC, Zijlstra JA, Hulleman M, van Hoeijen DA, et al. Improved survival after out-of-hospital cardiac arrest and use of automated external defibrillators. Circulation 2014; 130: 1868-75. Crossref
- Swor R, Khan I, Domeier R, Honeycutt L, Chu K, Compton S. CPR training and CPR performance: do CPR trained bystander perform CPR? Acad Emerg Med 2006; 13: 596-601. Crossref
- Al-Turki YA, Al-Fraih YS, Jalaly JB, Al-Maghlouth IA, Al-Rashoudi FH, Al- Otaibi AF, et al. Knowledge and attitudes towards cardiopulmonary resuscitation among university students in Riyadh, Saudi Arabia. Saudi Med J 2008; 29: 1306-9. Crossref
- Roshana S, Kh B, Rm P, Mw S. Basic life support: knowledge and attitude of medical/paramedical professionals. World J Emerg Med 2012; 3:141-5. Crossref
- 17. Ragavan S, Schneider H, Kloeck WG. Basic resuscitation--knowledge and skills of full-time medical practitioners at public hospitals in northern province. S Afr Med J 2000; 90: 504-8.
- Narayan DP, Biradar SV, Reddy MT, Bk S. Assessment of knowledge and attitude about basic life support among dental interns and postgraduate students in Bangalore city, India. World J Emerg Med 2015; 6: 118-22. Crossref
- Larsen P, Pearson J, Galletly D. Knowledge and attitudes towards cardiopulmonary resuscitation in the community. NZ Med J 2004; 117: U870.
- Smith JM. Potential role of pharmacy students on hospital cardiopulmonary resuscitation response teams. Am J Health Syst Pharm 2012; 69: 369-70. Crossref
- Swor R, Khan I, Domeier R, Honeycutt L, Chu K, Compton S. CPR training and CPR performance: do CPR trained bystander perform CPR? Acad Emerg Med 2006; 13: 596-601. Crossref
- 22. Lima SG, Macedo LA, Vidal Mde L, Sá MP. Permanent Education in BLS and ACLS: impact on the knowledge of nursing professionals. Arq Bras Cardiol 2009; 93: 582-8.
- Madden C. Undergraduate nursing students' acquisition and retention of CPR knowledge and skills. Nurse Educ Today 2006; 26: 218-27. Crossref
- Perkins GD, Kimani PK, Bullock I, Clutton-Brock T, Davies RP, Gale M, et al; Electronic Advanced Life Support Collaborators. Improving the efficiency of advanced life support training: a randomized, controlled trial. Ann Intern Med 2012; 157: 19-28. Crossref